


FDS series **Solar DC Fuse**

(€ ♣ RoHS





A range of 10x38mm fuse links specifically designed for protecting photovoltaic strings. These fuse links are capable of interrupting low overcurrents associated with faulted photovoltaic string arrays (reverse current, multi-array fault).

Structural Characteristics

- □ According to IEC60269-1
- □ Rated current: 1-32A
- □ Rated voltage: DC 1000V
- □ Rated breaking capacity:DC 20KA
- □ Operating class gPV for Solar protection





Specifications	Pole	1P
•	Rated Voltage Ue (V DC)	1000
	Rated Current In (A)	1,2,3,4,5,6,8,10,12,15,20,25,32
	Biggest Block Ability(KA)	20
	The Most High Power Consumption(W)	3.5

Connection and Installation

Connection(mm2)	2 .5 -1 0
Working Temperature(°C)	-30~+70
Resistance And Damp Hot	Class 2
Altitude(m)	≤ 2000
Relative Humidity	≤ 95%
Protection Class/Degree	IP20
Pollution	3
Installation Environment	No obvious shock and vibration
Installation Class/Type	Class III/DIN rail

► Size(mm)

Size/Dimension(mm)		
	W	18
(WxHxL)	Н	60
	L	78
Fuse Size		10x38
Fuse Link Weight(kg)		0.011
Fuse holder weight(kg)		0.07

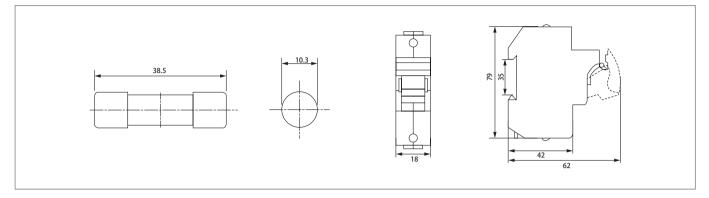
Application conditions

- □ Photovoltaic system fuse accord with UL248-1 standard.
- Photovoltaic battery dc fuse designed to used for photovoltaic (PV) system.
- □ Main effect is to protect the solar panels. Solar panels points in effective condition is broken.
- Fault light cells break points at the same time, does not affect other normal work of light from the stack.
- □ Technical Data Rated coltage: DC1000V Breaking capacity: 25KA Function level: PV.

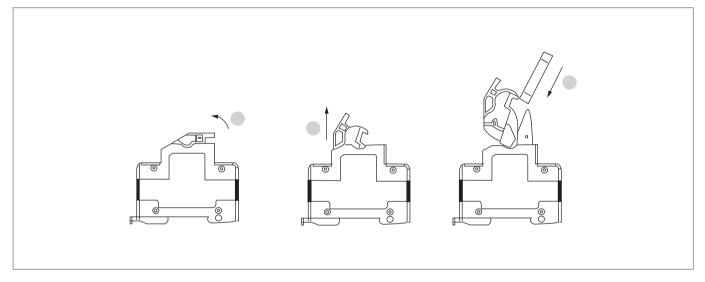


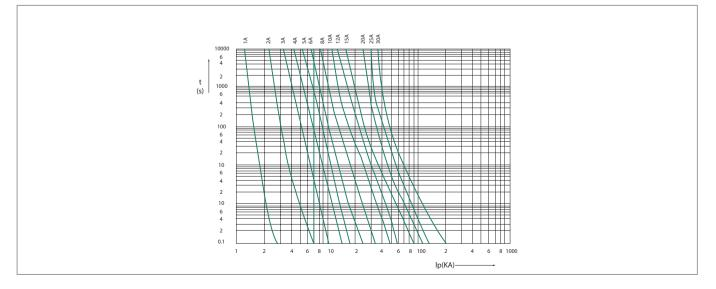


Dimensions



► Installation







A range of 14x51mm fuse links specifically designed for protecting photovoltaic strings. These fuse links are capable of interrupting low overcurrents associated with faulted photovoltaic string arrays (reverse current, multi-array fault).

Structural Characteristics

- □ According to IEC60269-6
- □ Rated current: 1-63A
- □ Rated voltage: DC 1000V
- $\hfill\square$ Operating class gPV for Solar protection





Specifications

Pole	1P
Rated Voltage Ue (V DC)	1000
Rated Current In (A)	4,6,8,10,12,16,20,25,32,40,50,63

Connection and Installation

Connection(mm2)	2 .5 -1 0
Working Temperature(°C)	-30~+70
Resistance And Damp Hot	Class 2
Altitude(m)	≤ 2000
Relative Humidity	≤ 95%
Protection Class/Degree	IP20
Pollution	3
Installation Environment	No obvious shock and vibration
Installation Class/Type	Class III/DIN rail

► Size(mm)

Size/Dimension(mm)		
	W	22
(WxHxL)	Н	66
	L	96
Fuse Size		14x51
Fuse holder Weight (kg)		0.11
Fuse link weight(kg)		0.025

► PV fuse Description

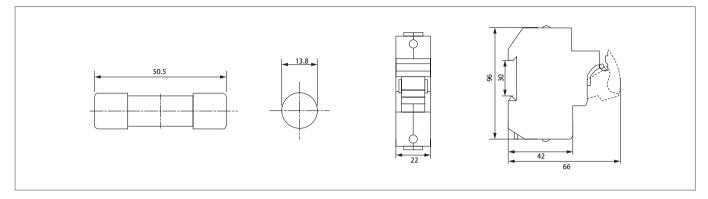
□ Photovoltaic system fuse accord with UL248-1 standard.

- $\hfill\square$ Photovoltaic battery dc fuse designed to used for photovoltaic (PV) system.
- \Box Main effect is to protect the solar panels. Solar panels points in effective condition is broken.
- □ Fault light cells break points at the same time, does not affect other normal work of light from the stack.
- □ Technical Data Rated coltage: DC1000V Breaking capacity: 25KA Function level: PV.

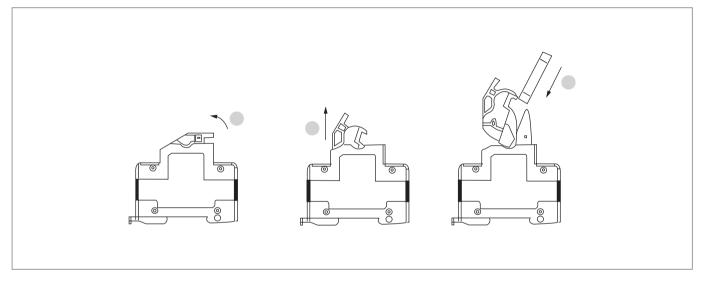


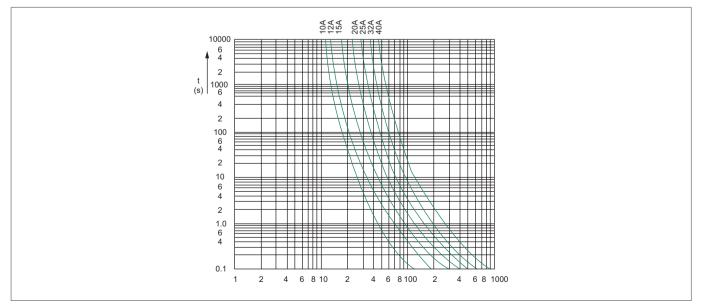


Dimensions



► Installation





FDS-160 Solar DC Fuse

► Application

Fuse features light in weight, small in size, low in power loss and high in breaking capacity. This product has been widely used in overload and short circuit protection of electric installation. This product conforms to ICE 60269 standard with all of the rating at the world advanced level.

Structural Characteristics

- □ According to IEC60269-6
- □ Rated current: 40-160A
- □ Rated voltage: DC 1000V
- □ Rated breaking capacity:DC 50kA
- □ Operating class gPV for Solar protection
- □ See Model of product:NH00

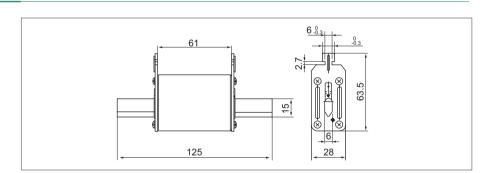


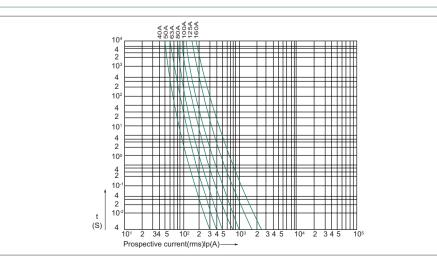
Specifications	Rated Voltage Ue (V DC)	1000
	Rated Current In (A)	40,50,63,80,100,125,160
	Biggest Block Ability(KA)	50

Electrical Characteristics

Dating	Blowing Time	
Rating	1.13ln	1.45ln
ln <u>≤</u> 60	1 hour Min	1 hour Max
63< ln ≤160	2 hour Min	2 hour Max

Dimensions





FDS-250 Solar DC Fuse



► Application

Fuse features light in weight, small in size, low in power loss and high in breaking capacity. This product has been widely used in overload and short circuit protection of electric installation. This product conforms to ICE 60269 standard with all of the rating at the world advanced level.

Structural Characteristics

- □ According to IEC60269-6
- □ Rated current: 32-250A
- □ Rated voltage: DC 1000V
- □ Rated breaking capacity:DC 50kA
- □ Operating class gPV for Solar protection
- □ See Model of product:NH1



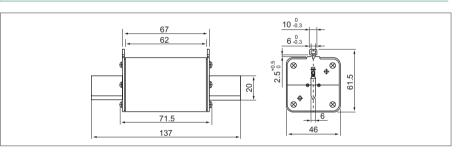


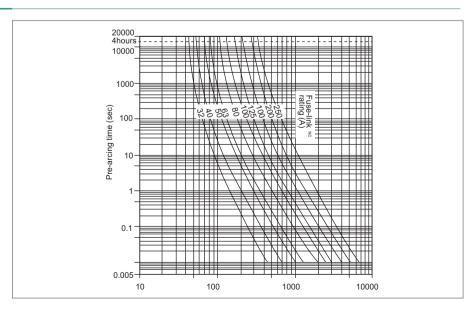
Specifications	Rated Voltage Ue (V DC)	1000
	Rated Current In (A)	32,40,50,63,80,100,125,160,200,250
	Biggest Block Ability(KA)	50

Electrical Characteristics

Rating	Blowing	g Time
	1.13ln	
ln≤ 60	1 hour Min	1 hour Max
63< ln <u>≤</u> 250	2 hour Min	2 hour Max

Dimensions





FDS-400 Solar DC Fuse

YUEQING FEEO ELECTRIC CO., LTD

► Application

Fuse features light in weight, small in size, low in power loss and high in breaking capacity. This product has been widely used in overload and short circuit protection of electric installation. This product conforms to ICE 60269 standard with all of the rating at the world advanced level.

Structural Characteristics

- □ According to IEC60269-6
- □ Rated current: 125-400A
- □ Rated voltage: DC 1000V
- □ Rated breaking capacity:DC 50kA
- □ Operating class gPV for Solar protection
- □ See Model of product:NH2



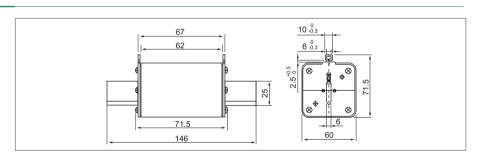


Specifications	Rated Voltage Ue (V DC)	1000
	Rated Current In (A)	125,160,200,250,300,315,355,400
	Biggest Block Ability(KA)	50

Electrical Characteristics

Rating	Conventional	Conventional Current	
nauriy	Time(h)	Conventional Non-Fusing Current(A)	Conventional Fusing Current(A)
ln≤ 60	2	1.13ln	1.45ln
160< ln ≤400	3	1.1511	1.4311

Dimensions



► Characteristic Curve 20000 4hours 10000 1000 Pre-arcing time (sec) Ш Ш 0.1 | || || 0.005 10 100 1000 10000 100000



Fuse features light in weight, small in size, low in power loss and high in breaking capacity. This product has been widely used in overload and short circuit protection of electric installation. This product conforms to ICE 60269 standard with all of the rating at the world advanced level.

Structural Characteristics

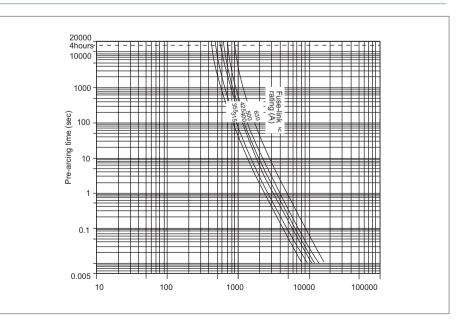
- □ According to IEC60269-6
- □ Rated current: 315-630A
- □ Rated voltage: DC 1000V
- □ Rated breaking capacity: DC 50kA
- □ Operating class gPV for Solar protection



Specifications

Rated Voltage Ue (V DC)	1000		
Rated Current In (A)	315,355,400,425,500,630		
Biggest Block Ability(KA)	50		

Dimensions 67 10^{0} 67 62 67 62 71.5 68



A range of 10x85mm PV fuses specifically designed for protecting and isolating photovoltaic strings. These fuse links are capable of interrupting low overcurrents associated with faulted PV systems (reverse current, multi-array fault). Available in four mounting styles for application flexibility.

Structural Characteristics

- □ According to IEC60269-6
- □ Rated current: 1-30A
- □ Rated voltage: DC 1500V
- □ Rated breaking capacity:DC 20kA
- $\hfill\square$ Operating class gPV for Solar protection



Specifications	Pole	1P
	Rated Voltage Ue (V DC)	1500
	Rated Current In (A)	1,2,3,4,5,6,8,10,12,15,20,25,30
	Biggest Block Ability(KA)	20

Connection and Installation

Connection(mm2)	2 .5 -1 0		
Working Temperature(°C)	-30~+70		
Resistance And Damp Hot	Class 2		
Altitude(m)	≤ 2000		
Relative Humidity	≤ 95%		
Protection Class/Degree	IP20		
Pollution	3		
Installation Environment	No obvious shock and vibration		
Installation Class/Type	Class III/DIN rail		

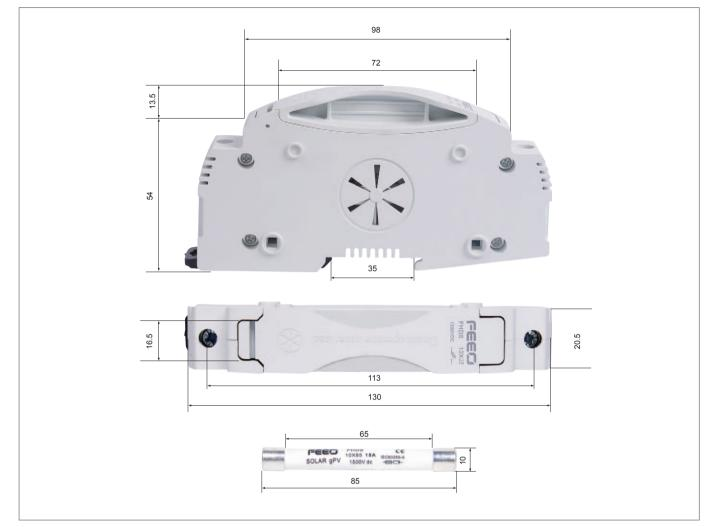
▶ PV fuse Features

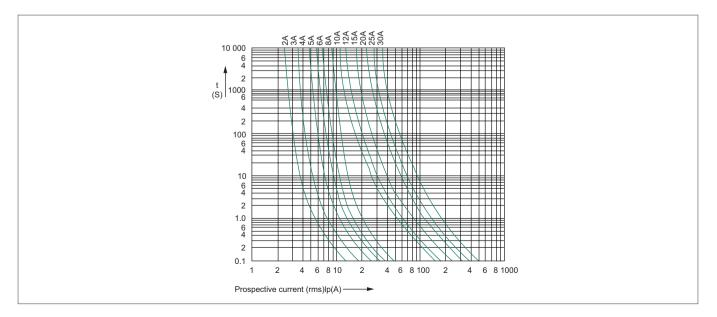
- □ Specifically designed to provide fast-acting protection under low fault current conditions associated with PV systems.
- $\hfill\square$ Variety of mounting options for flexibility.
- □ Fuses meet IEC photovoltaic standards for global product acceptance.
- □ Low watts loss for greater PV system efficiency.
- □ Low heat rise permits more precise sizing.
- $\hfill\square$ In-line crimp terminal version is easy to apply in wire harness construction.





Dimensions





FHB Series

Fuse Type Isolator Switch

Product Application

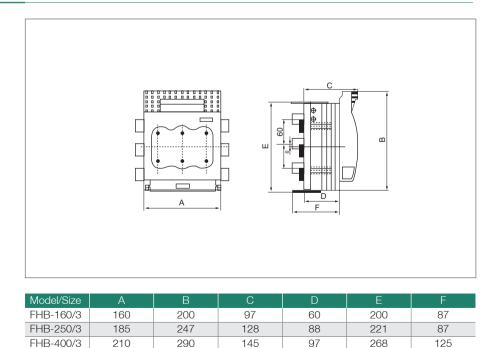
FHB series fuse type isolator is a product with advanced international level in the middle of the 90s. The rated voltage is 800V, rated voltage to 660V, rated current up to 630A, rated frequency 50Hz, power distribution and electric circuit high short-circuit current, used as power switch, isolation switch and emergency switch and circuit protection purposes, but generally not directly as a single motor for opening and closing.



Technical Parameters

Convention heating current Ith	160A	250A	400A	630A	
Rated insulation voltage Ui	800V/1500V				
Rated operating voltage Ue	AC400V, 690V/DC1000V				
Rated frequency	50Hz				
Rated connection capacity (A r.m.s)	10le				
Rated breaking capacity (A r.m.s)	8le				
Rated limit short-circuit current (r.m.s)	50KA				
Rated operating current	160A	250A	400A	630A	
	100A	200A	315A	425A	
Mechanical life (times)	5000	3000	2000	1500	
Electric life (times)	1000	600	400	300	
Weight (3P) kg	1.2	3.6	4.8	6.5	
Auxiliary micro switch main parameters	50Hz, AC-15, 230V, 3A				

Dimensions



160

112

285

139

FHB-630/3

256

300